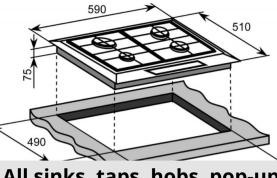


On the day of template the client or decision maker must be available to discuss requirements and sign off the final drawing

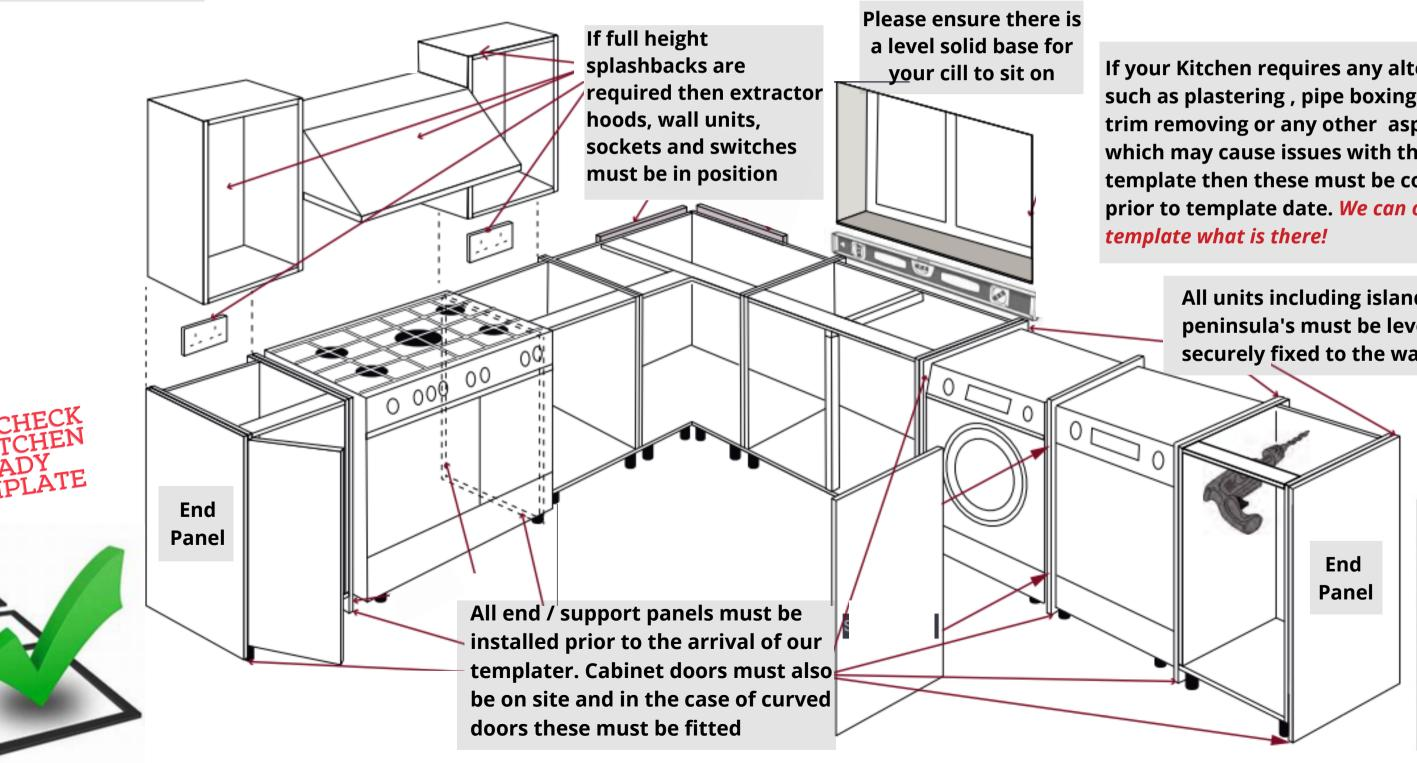
Pre Template Check List

We cannot template if existing / temporary tops are in situ The following MUST be adhered to:

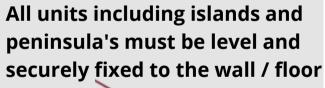
- Work surfaces are clear of all debris including household plug in appliances
- Sinks and hobs are in correct position, or existing tops have been removed
- All old tiles / splashbacks have been removed



All sinks, taps, hobs, pop-up sockets, down draft extractors and other appliances must be on site and either in situ or positions clearly marked on the carcass's, the templater will also require access to the relavant manuals



If your Kitchen requires any alterations such as plastering , pipe boxing, window trim removing or any other aspects which may cause issues with the template then these must be completed prior to template date. We can only



Please ensure there is sufficient room for your tap to operate as per the manufacturers guidelines You must ensure that there is a minimum of 50mm of stone between the tap hole and the sink cutout N.B. Some tap levers operate forwards and backwards!



TO AVOID DELAYS IN THE INSTALLATION OF YOUR SURFACES PLEASE TAKE TIME TO READ **THIS DOCUMENT**